Report Builder

Lightcast Q3 2024 Data Set

July 2024



Parameters

Report Focus:	
Description	Description
Summary	Job Titles
Trends	Industries
Occupations	Skills
Regions:	
Code Description	
41740 San Diego-Chula Vista-Carlsbad, CA	
Job Title:	
Results should include	
Description	Description
Humanities Teachers	Middle School Humanities Teachers
Humanities Instructors	Professors of Humanities
Adjunct Professors of Humanities	
Minimum Experience Required: Any	
Education Level: Any	
Job Type: Include Internships	
Keyword Search:	

Posting Type: Newly Posted

Job Postings Summary

28 Unique Postings

64 Total Postings

2:1
Posting Intensity
Regional Average: 4:1

13
Employers Competing
32,304 Total Employers

44 days

Median Posting Duration

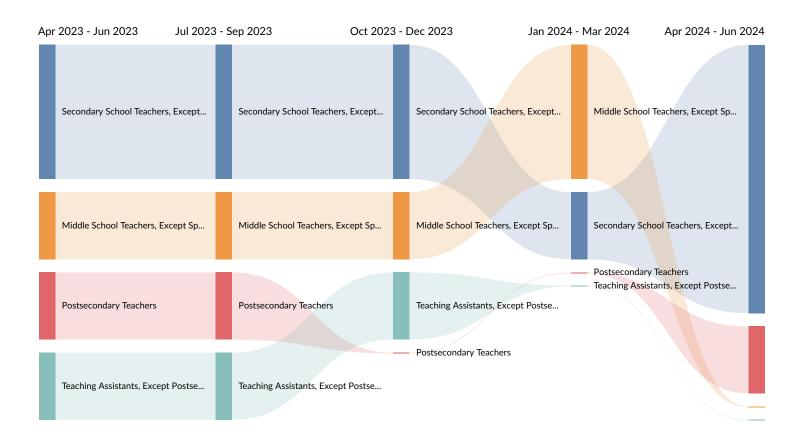
Regional Average: 28 days

There were 64 total job postings for your selection from January 2023 to June 2024, of which 28 were unique. These numbers give us a Posting Intensity of 2-to-1, meaning that for every 2 postings there is 1 unique job posting.

This is lower than the Posting Intensity for all other occupations and companies in the region (4-to-1), indicating that they may not be trying as hard to hire for this position.

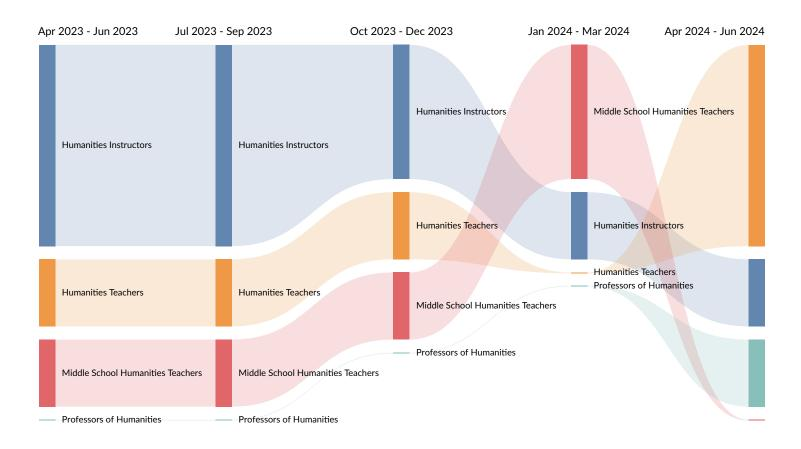
Occupation Trends in Job Postings by Quarter

The chart below captures the postings trend for the top 4 occupations posted for based on your filters.



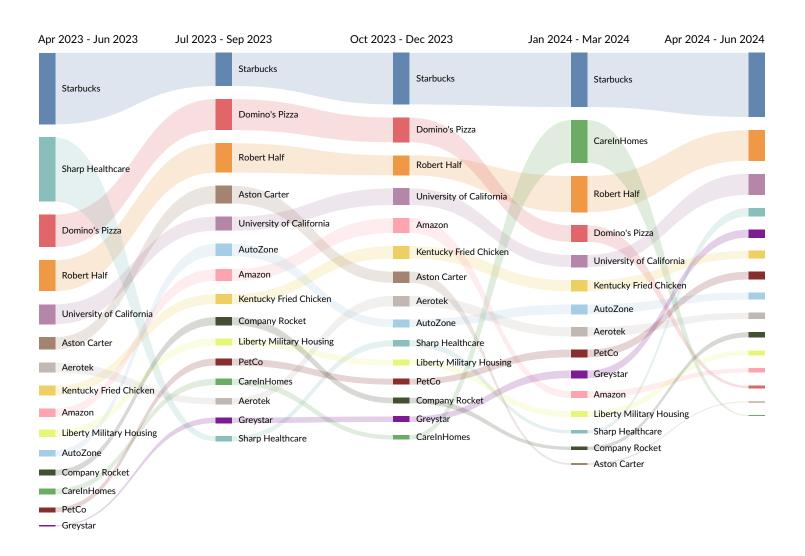
Job Title Trends in Job Postings by Quarter

The chart below captures the postings trend for the top 4 job titles posted for based on your filters.



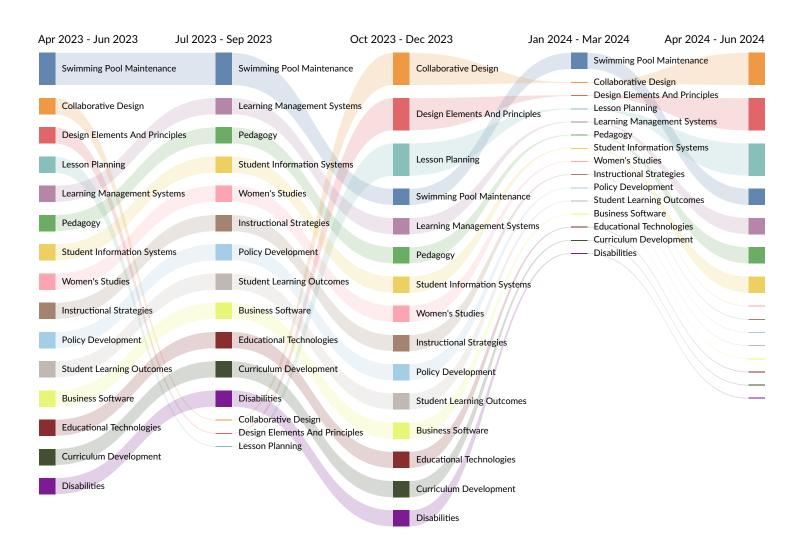
Company Trends in Job Postings by Quarter

The chart below captures the postings trend for the top 15 companies posted for based on your filters.



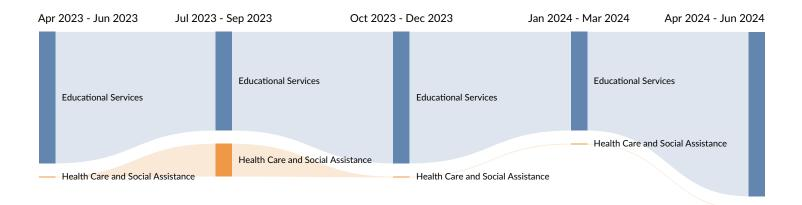
Skill Trends in Job Postings by Quarter

The chart below captures the postings trend for the top 15 skills posted for based on your filters.



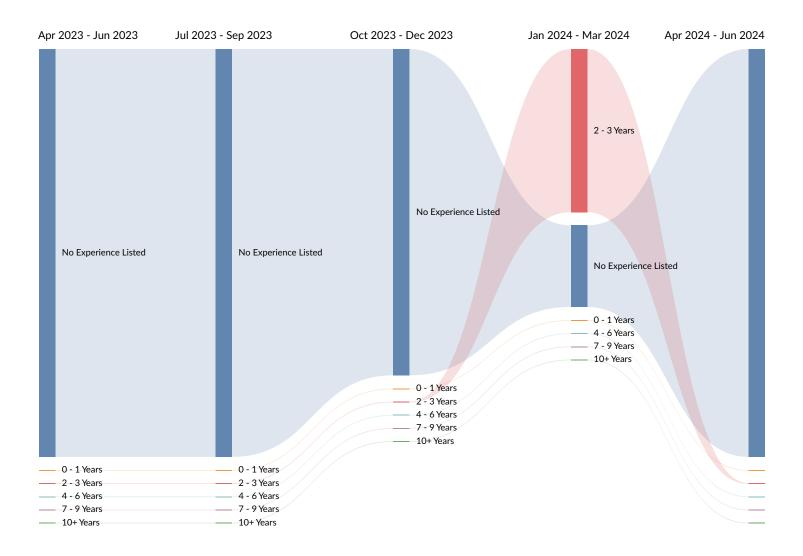
Industry Trends in Job Postings by Quarter

The chart below captures the postings trend by quarter for the top 2 industries posting in your region based on your filters.



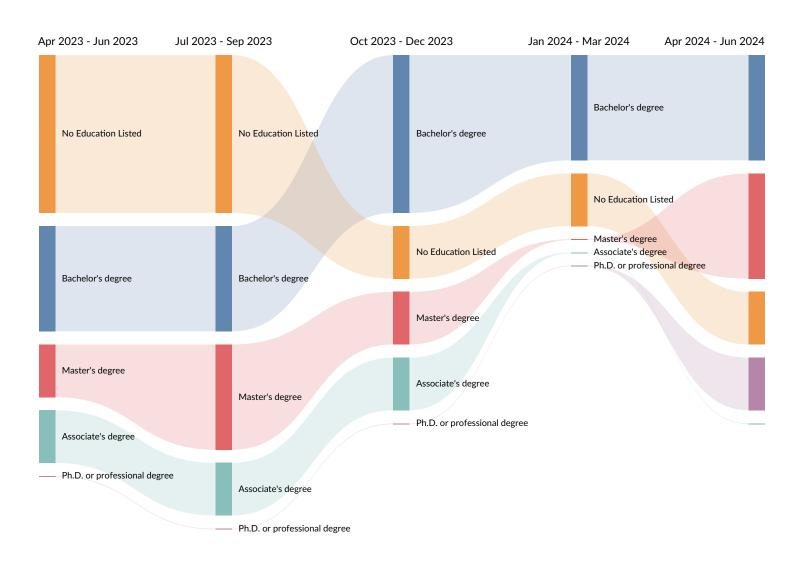
Minimum Experience Requirement Trends in Job Postings by Quarter

The chart below captures the trend for the experience requirements by quarter shown in postings in your region based on your filters.



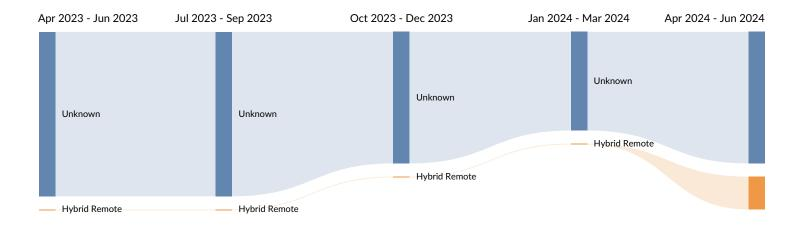
Educational Requirement Trends in Job Postings by Quarter

The chart below captures the quarterly trend for the educational requirements shown in postings in your region based on your filters.



Remote Trends in Job Postings by Quarter

The chart below captures the remote posting trends based on your filters.



Top Posted Occupations

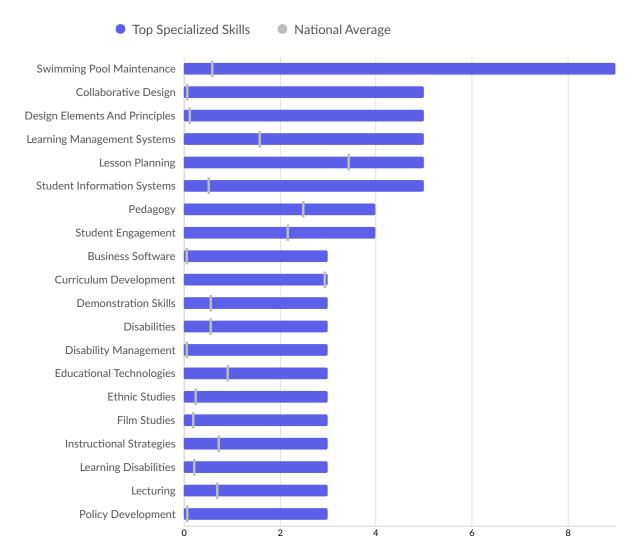
Occupation (SOC)	Total/Unique (Jan 2023 - Jun 2024)	Posting Intensity	Median Posting Duration
Secondary School Teachers, Except Special and Career/Technical Education	36 / 15	2:1	42 days
Postsecondary Teachers	10 / 5	2:1	9 days
Middle School Teachers, Except Special and Career/Technical Education	7 / 5	1:1	49 days
Teaching Assistants, Except Postsecondary	11 / 3	4:1	n/a

Top Posted Job Titles

Job Title	Total/Unique (Jan 2023 - Jun 2024)	Posting Intensity	Median Posting Duration
Humanities Instructors	41 / 12	3:1	44 days
Humanities Teachers	11 / 8	1:1	9 days
Middle School Humanities Teachers	8/6	1:1	11 days
Professors of Humanities	4 / 2	2:1	57 days

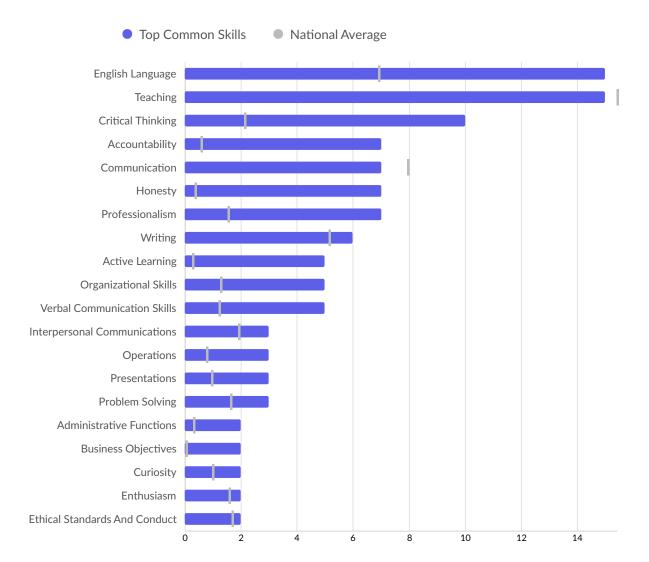
Top Industries

	Total/Unique (Jan 2023 - Jun 2024)	Posting Intensity	Median Posting Duration
Junior Colleges	36 / 11	3:1	44 days
Elementary and Secondary Schools	13 / 10	1:1	11 days
Colleges, Universities, and Professional Schools	4 / 2	2:1	57 days
Sports and Recreation Instruction	1/1	1:1	n/a
Educational Support Services	5/1	5:1	n/a
Other Community Housing Services	2/1	2:1	9 days



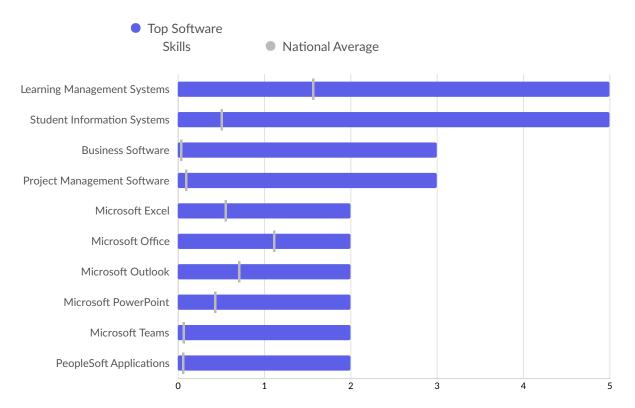
Top Specialized Skills	Unique Postings	National Average
Swimming Pool Maintenance	9	1
Collaborative Design	5	0
Design Elements And Principles	5	0
Learning Management Systems	5	2
Lesson Planning	5	3
Student Information Systems	5	0
Pedagogy	4	2
Student Engagement	4	2
Business Software	3	0
Curriculum Development	3	3
Demonstration Skills	3	1
Disabilities	3	1
Disability Management	3	0

Educational Technologies	3	1
Ethnic Studies	3	0
Film Studies	3	0
Instructional Strategies	3	1
Learning Disabilities	3	0
Lecturing	3	1
Policy Development	3	0



Top Common Skills	Unique Postings	National Average
English Language	15	7
Teaching	15	15
Critical Thinking	10	2
Accountability	7	1
Communication	7	8
Honesty	7	0
Professionalism	7	2
Writing	6	5
Active Learning	5	0
Organizational Skills	5	1
Verbal Communication Skills	5	1
Interpersonal Communications	3	2
Operations	3	1

	_	
Presentations	3	1
Problem Solving	3	2
Administrative Functions	2	0
Business Objectives	2	0
Curiosity	2	1
Enthusiasm	2	2
Ethical Standards And Conduct	2	2



Top Software Skills	Unique Postings	National Average
Learning Management Systems	5	2
Student Information Systems	5	0
Business Software	3	0
Project Management Software	3	0
Microsoft Excel	2	1
Microsoft Office	2	1
Microsoft Outlook	2	1
Microsoft PowerPoint	2	0
Microsoft Teams	2	0
PeopleSoft Applications	2	0

Appendix A - Data Sources and Calculations

Lightcast Job Postings

Job postings are collected from various sources and processed/enriched to provide information such as standardized company name, occupation, skills, and geography.

State Data Sources

This report uses state data from the following agencies: California Employment Development Department